

FORTUNA Multi INDEX 20

Monthly Report

Investment Goal

Fundfacts to 31.10.2017

Average remaining maturity (years)

Issuing commission

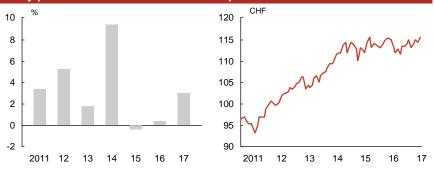
Total Expense Ratio (TER)

Flat fee

The investment is made worldwide in index funds. All index funds replicate a large liquid index as exactly as possible by investing in all securities contained in that index. The benchmark of the umbrella fund is based on the weighting of the single indices. Once a month the umbrella fund is rebalanced to realign the percentage weighting of the index funds. With a target equity component of 20%, the investment approach is conservative and favours CHF. The objective of this strategy is to grow assets over the long term while keeping price fluctuations to a relatively low level.

Securities no. / ISIN 10956016 / CH0109560166 Funds manager Marc Engel, FORTUNA Investment AG / since 1.1.2014 **Fund domicile** Switzerland **Fund management company** FORTUNA Investment Ltd., Adliswil Main distributor FORTUNA Investment Ltd., Adliswil **Currency of fund** Inception 31.03.2010 Accounting year ends End march **Benchmark** customized Benchmark Distribution plowing back Fund assets (in mn.) CHF 49.18 Net asset value (NAV) 115.45 High last 52 weeks / Low last 52 weeks 115.58 / 111.03 **Modified Duration (years)** 7.93

Yearly performance in % / accumulated performance in CHF to 31.10.2017



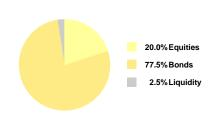
OCTOBER 2017

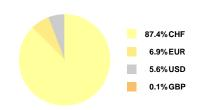
Customer service

Fondsadministration Soodmattenstrasse 10 8134 Adliswil, Schweiz Tel.: +41 58 472 53 05

e-mail: investment.ch@generali.com

Risk profile low high Asset types and Currencies





Top holdings

n.a.

2.00%

1.00%

1.19%

ISHARES Dom. Gov. Bonds 7-15 YR	18.1%
CH Government Bonds SIP Index E	14.9%
ISHARES ETF SMI	10.2%
CH Government Bonds SYZ AM	9.5%
ISHARES Treasury Bond Fund	6.8%
LYXOR UCITS ETF EUROMTS 7-10 Y	5.9%
CH Government Bonds 2028	5.9%
CH Government Bonds 2027	5.4%
SPDR S&P ETF TRUST-S1	5.3%
CH Government Bonds 2026	4.6%

Accumulated performance in %

	Fonds	Benchmark
31.12.2016	3.0%	5.1%
31.10.2016	2.5%	4.5%
31.10.2014	5.1%	10.8%
31.10.2012	15.7%	25.3%
31.10.2010	20.1%	34.0%

Notes

This document constitutes neither an offer nor a recommendation or an invitation from FORTUNA Investment AG to buy or sell investment instruments, carry out transactions or conclude any legal act. FORTUNA Investment AG is unable to guarantee (whether explicitly or implicitly) that the published information and opinions are accurate, complete and up to date. Historic performance data are no guarantee of future returns. The future performance of investments cannot be deduced from the indicated previous market developments, i.e. the value of an investment may fall as well as rise. FORTUNA Investment AG cannot guarantee that the value of the capital invested will be maintained (or indeed rise) as a result of price fluctuations. Please read the relevant sales prospectus for further information on sales restrictions.

The simplified prospectus, the prospectus including fund contract and the annual and semi-annual reports may be obtained free of charge from the fund management company (FORTUNA Investment AG, Soodmattenstrasse 10, CH-8134 Adliswil), the paying agent and custodian bank (EFG Bank SA, Viale Stefano Franscini 8, CH-6900 Lugano) and www.fortunainvest.ch.

The Swiss Financial Market Supervisory Authority FINMA has given Fortuna Investment AG its approval for the FORTUNA Multi INDEX 20 to invest up to 100% of the fund assets in securities or money market instruments from the same issuer, if it is issued by or guaranteed by a country or a body under public law within the OECD or an international institution of a public law nature of which Switzerland or a member state of the European Union is a member (Art. 83 Para. 2 (c) CISO).

Financial glossary	
rmanciai giossary	
Securities number:	The identification number applied in Switzerland to securities to facilitate their trading and transfer. This is known as the ISIN at the international level.
Benchmark:	An index which serves as a basis for comparing the performance of an investment fund. The benchmark specifies a comparable/reference portfolio against which the performance of the portfolio in question can be evaluated. Benchmark returns do not contain cost components.
Net asset value (NAV):	The net asset value of a share is equal to the net fund assets divided by the number of outstanding shares.
Modified duration:	This is a measure of interest rate sensitivity. The modified duration indicates the percentage change in a bond's price when the market interest rate changes by 1%. The percentage change of the bond is calculated by multiplying the modified duration by the percentage change in the interest rate. It is the ratio used by investors to assess all pricing opportunities and risks at a glance.
Average remaining maturity:	The bonds' average remaining life from the current date to maturity or early redemption, as the case may be. This figure indicates the term $-$ shorter or longer $-$ of the fund's investment.
Issuing commission:	The commission charged by the issuing fund company to the investor on the purchase of fund units.
Flat fee:	Calculable figure charged to the fund's assets arising from the fund's operations. This commission covers all expenses incurred in the purchasing, selling and safekeeping of securities as well as all sundry costs (for printing prospectuses and annual/semi-annual reports; auditing and publishing prices; fees charged by the supervisory authority; etc). The only costs not covered are those incurred in the purchasing and selling of securities through the fund manager.
Total expense ratio (TER):	This is a standard ratio making funds more directly comparable and gives information on the annual fees and expenses associated with an investment fund on top of the issuing commission.