

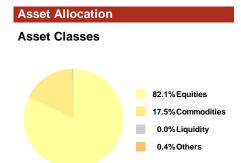
# **MULTI INDEX 100**

## Investment plans Switzerland, Plan No. 223

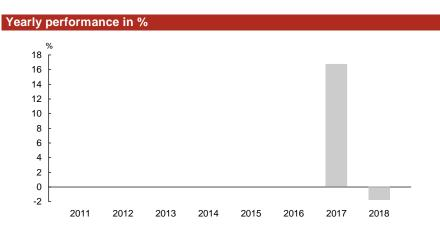
Quarterly Report, 01.07.2018

## **Investment Goal**

When selecting funds, markets of interest are tapped worldwide so as to ensure broad diversification across various countries, currencies and levels of economic development. The equity component is 100%. The objective of this strategy is to achieve major growth in assets over the long term while accepting an elevated level of risk.

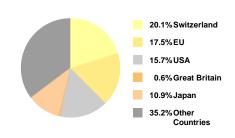


#### **Investment Plan informations** 223 Plan number Inception 01.12.2016 **ALL EQUITY** Strategy Currency CHF 0.29% Average management fee **Issuing commission** 2.00% **Average Total Expense Ratio (TER)** 0.30% +41 58 472 44 44 **Customer service** Homepage www.generali.ch

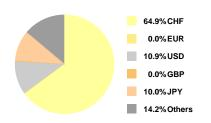


Performance to 01.07.2018							
Year to Date (YTD)	-1.9%	1 year	6.1%				
3 years	n.a.	Ø 3 years	n.a.				
5 years	n.a.	Ø 5 years	n.a.				
7 years	n.a.	Ø 7 years	n.a.				
Since inception (01.12.2016)	16.7%	Ø since inception	10.3% p.a.				

## **Country Allocation**



## **Currency Allocation**



## Composition

Name of fund	Unit	CH-Valor	ISIN	Currency	Volume (Mn CHF)	Ratings/Rankings
UBS ETF (CH) SMI® A dis	10%	1714271	CH0017142719	) CHF	1'502.8	Morningstar: **
Vanguard S&P 500 ETF	10%	18575508	IE00B3XXRP09	9 USD	24'189.3	Morningstar: *****
UBS ETF MSCI Japan H CHF A acc	10%	21967496	LU0950672120	) CHF	325.1	
UBS ETF (CH) SPI® Mid A dis	10%	13059512	CH0130595124	4 CHF	147.8	Morningstar: ***
db x-trackers MSCI EMU (DR) 3C	10%	28626998	LU1215828218	3 CHF	3'144.8	
iShares MSCI World CHF Hedged	10%	19328350	IE00B8BVCK12	2 CHF	558.9	
ZKB Gold ETF AAH CHF	10%	13910160	CH013910160	I CHF	982.8	
iShares Core MSCI Pacific ex Japan	7.5%	10737120	IE00B52MJY50	) USD	1'682.4	Morningstar: ***
iShares Core MSCI Emerging Markets IMI	7.5%	24209517	IE00BKM4GZ6	6 USD	9'431.6	Morningstar: ***
UBS ETF CMCI Composite SF CHF A acc	7.5%	11926029	IE00B58FQX63	3 CHF	1'673.7	
UBS ETF (LU) MSCI EMU Small Cap UCITS ETF (EUR) A-dis	7.5%	13711559	LU0671493277	Z EUR	196.1	Morningstar: ***

This product flyer and the figures and explanations contained therein are for general information purposes only and do not contain an individual recommendation nor personal investment advice. To establish your specific investment requirements and preferred levels of risk, we advise you to consult your advisor.

The performance is calculated on the basis on a unit-linked insurance financed through a single premium payment. Regular premiums result in other performance figures because of the different timing of the investment. Historic performance data are furthermore no guarantee of future returns. The future performance of investments cannot be deduced from previous market development, i.e. the value of an investment may fall as well as rise. The prices used to calculate performance correspond to the inventory values published by the fund management companies at the beginning of the month, plus or less any commissions.

Generali Insurances of Persons Ltd. is unable to guarantee (explicitly nor implicitly) that the published information and opinions are accurate, complete and up to date. Only the sales prospectuses for the individual funds and the General Policy Conditions are binding.